

## Welcome

# Transfer Stops & Mid Day Runs





## Transfer Stops

A good example of a transfer stop:

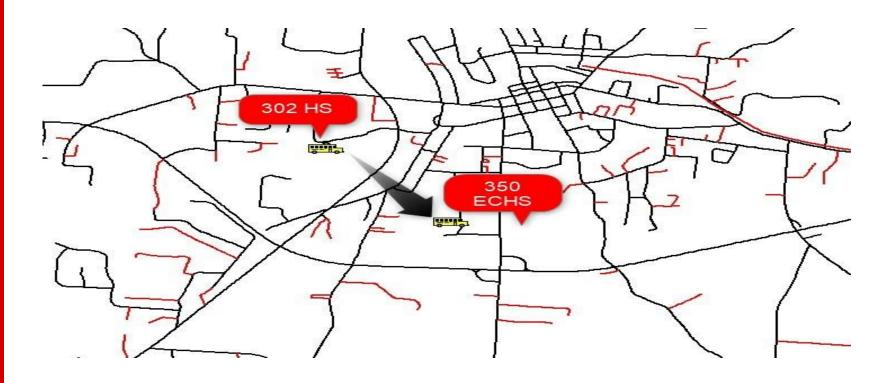
When a student must take more than one bus to or from school.

- Early College Students riding on High School Buses
- EC/McKinney Vento Students





## What is a transfer stop



The HS and the ECHS are at two different locations. Once the bus arrives at the HS the students will need to transfer via shuttle bus to the ECHS campus.

A transfer stop is kind of like a substitute for the school code.



## UNDERSTANDING TRANSFER STOPS



## HIGH SCHOOL PICKUP FROM HOME







Note the Shuttle bus may be the same bus but it will have a new run id for the shuttle.

*302* 





#### **SHUTTLE BUS**











## Student below is a student at Early College

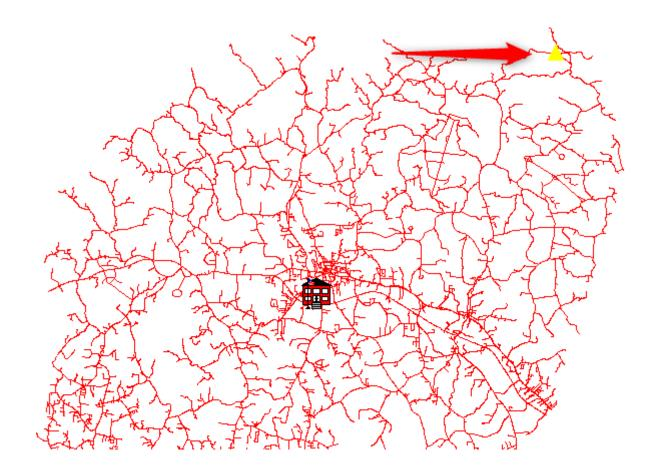
Gray, the student below lives at 5732 Linneys Mill Rd. We need to created a StopID 350.001 for him. I will need to assign him to the closest High School Bus.

Confirm	Previous N	lext Delete	Cancel	Print Att Bn	dry Notes	Medical F	Picture Disc	pline			Ţ,
_ast Name Nickname	PERSON	First Name Name Suffix	GRAY	Middle Name		District ID  Edulog ID	7886				
Date of Birth	17	Ethnicity		Gender	Goto		Copy Field	3			
School	350	Sch Dist (Walk)	14.45 mi	Location	5732 LINNEY	S MILL RD		প্ত			
Grade	09 🗸	Sch Dist (Drive)	14.45 mi	SIS Addr				Сору			
<sup>O</sup> rogram	~	Sch Dist (Geo)	14.45 mi	Eligibility	93 Schoo	l Path Walk Pa	ath Apt.				Ξ
Modified: 0	1/06/2020 10	Created: 01/06/2	020 User ID	TIMS12tims12	User Elg 99	☐ SpEd /	IEP Home	Stop			
Student Co	ntact Informatio				- P						
City		<b>→</b> St	ate / Prov	✓ Zip /	Postal		Publish in Dire	ctory			
Primary Pho	one	Secon	dary Phone	393	Email						
AM Transp	ortation			PM Transp	ortation		- 12				
Location				Location				8			
	99 9	ich Dist (Walk)		Eligibility	99 9	Sch Dist (Walk)		Сору			
Eligibility	33 9	ICH DISC (Walk)									
		ich Dist (Walk)		Shuttle	7	Sch Dist (Drive)	-				
Eligibility Shuttle				Shuttle	F						
Shuttle		ich Dist (Drive)	nfo	Shuttle	F	Sch Dist (Drive)					-
Shuttle	Contacts Stude	ich Dist (Drive)				Sch Dist (Drive)	Columns				
Shuttle ip Table (	Contacts Stude	ich Dist (Drive)		Active Sch	edule Deassig	Sch Dist (Drive)		Frequency	Stus@Stop	Stop ID	R





Gray, the student below lives at 5732 Linneys Mill Rd. I have created a StopID 350.001 for him. I need to assign him to the closest High School Bus. The easiest way to determine what bus is the best fit is to display all the 302 high school buses.

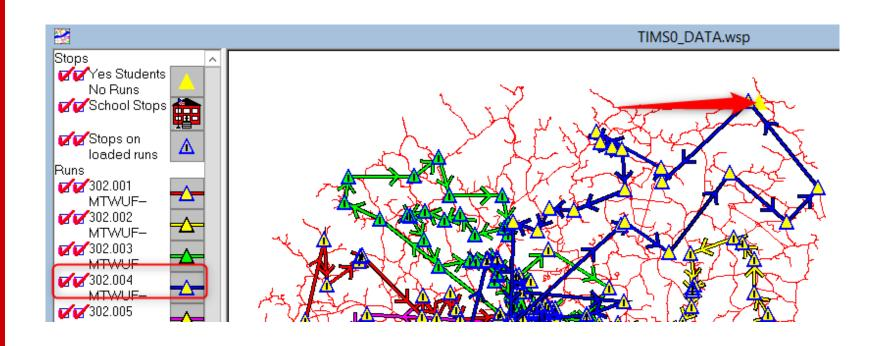






Below I see that Runid 302.004 is the closest to Gray's stop.

That will be the Runid I will use to pick him up.

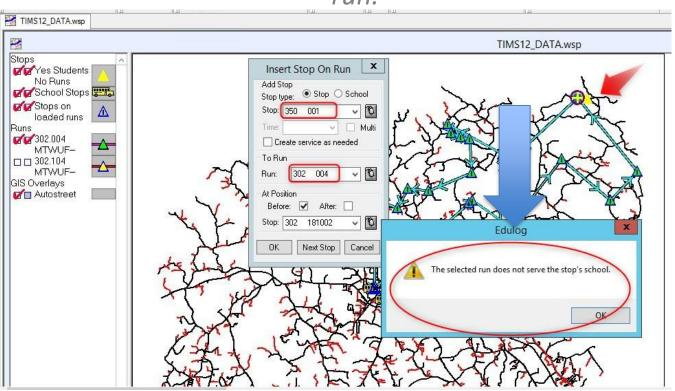






Since runid 302.004 does not service School 350 I got an error.

I must create the transfer stop in order to add stop 350.001 to this run.

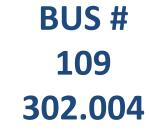






HOME STOP# 350.001







135 Alexander Central High School Dr







Transfer Location HS CODE 302

135 Alexander Central High School Dr





BUS # 999 350.X01





Early College CODE 350





#### **TRANSFERS - AM**

What School code do I need the transfer stop to be? Hint: Gray's attends 350 (Early College)



What is the Runid of the bus picking Gray up from his house?



Where will the transfer take place at?

Hint: He is riding the High School (School Code 302) bus.



What is the Runid of the shuttle bus taking Gray to 350 Early College?







302.004 Bus picking him up from his house



#### **Transfer will take place at:**

135 Alexander Central High School Dr Address of High School 302



350.X01 Shuttle bus taking him to Early College





### **HOW DO I CREATE A TRANSFER IN TIMS**

Transfer stops must be created in Stops Tabular (Today I will show you how to create them in launchpad.)

When creating a transfer stop, use the school code of the student to be assigned to the transfer stop, followed by .TXX

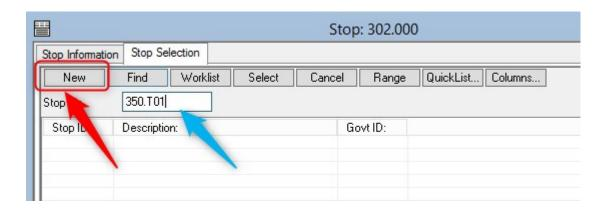
(In this case it will be 350.TXX because Early College has a school code of 350)





## Adding a New Transfer Stop

#### Stop Tabular – always search for the next available stopid

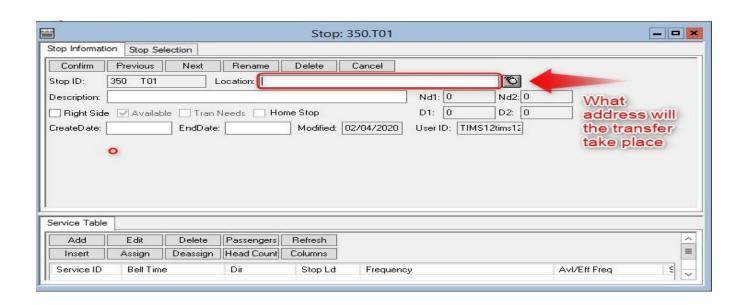


This student is registered at Early College, School 350. The transfer stop should start with 350.TXX.





## Adding a New Transfer Stop



#### Transfer will take place at:



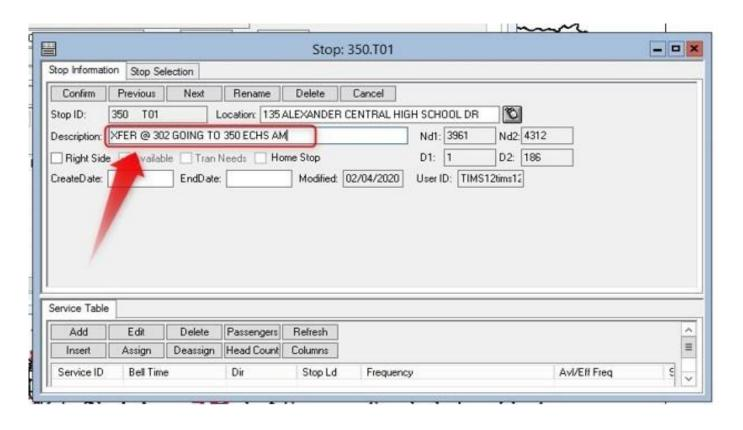
135 Alexander Central High School Dr. Address of High School 302





## Description of Transfer Stop

ALWAYS add a good description of your transfer stops so you know what, where, & when looking at the stop descriptions on your run.

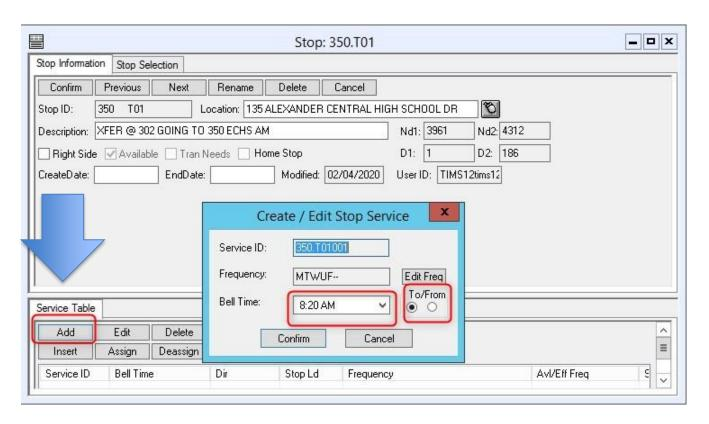






## Adding the AM stop service

When adding the stop service make sure you select the correct bell time and TO/FROM school.







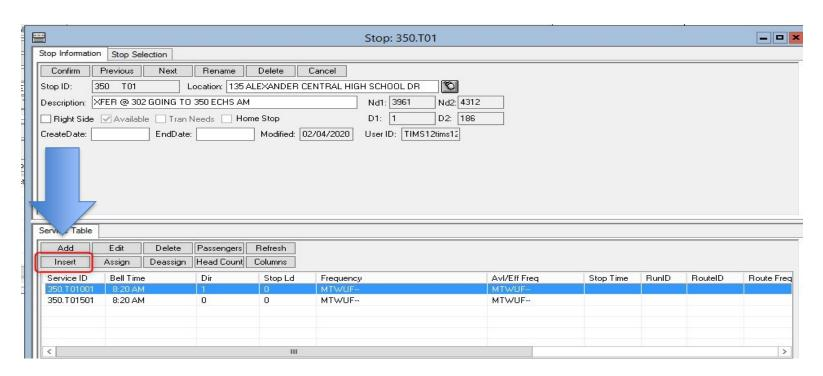
## Adding Runid to Transfer Stops



302.004 Bus picking him up from his house



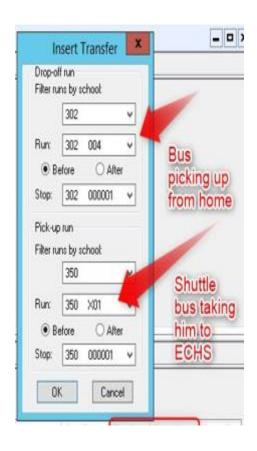
350.X01 Shuttle bus taking him to Early College







## Adding Runid to Transfer Stops





#### 302.004 Bus picking him up from his house

You need to decide where on the run the transfer will take place. I like to add it after the bus arrives at the high school (302) for drop off.



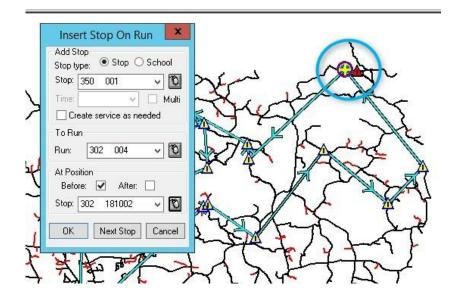
#### 350.X01 Shuttle bus taking him to Early College

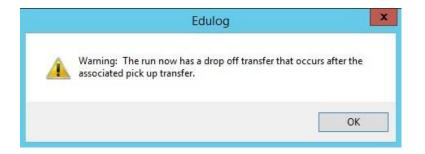
For the Shuttle it would be before you get to the school code of 350 (Early college).

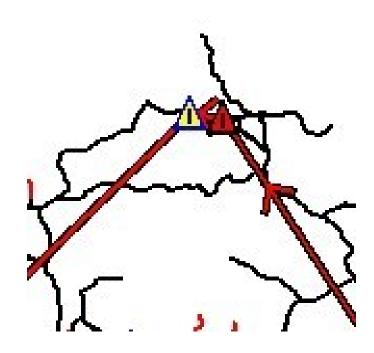




## **Transfers**





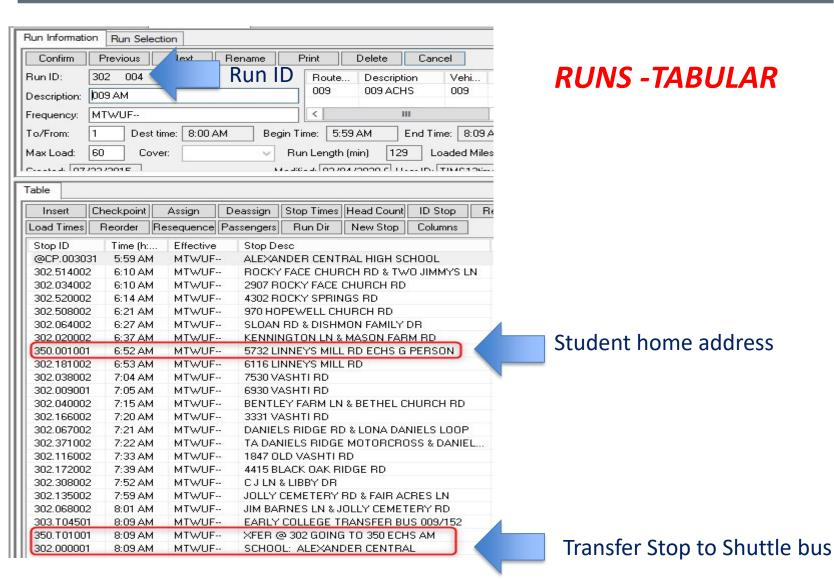


Stop successfully added after transfer was created





## Run 302.004 picks ECHS student up from home.



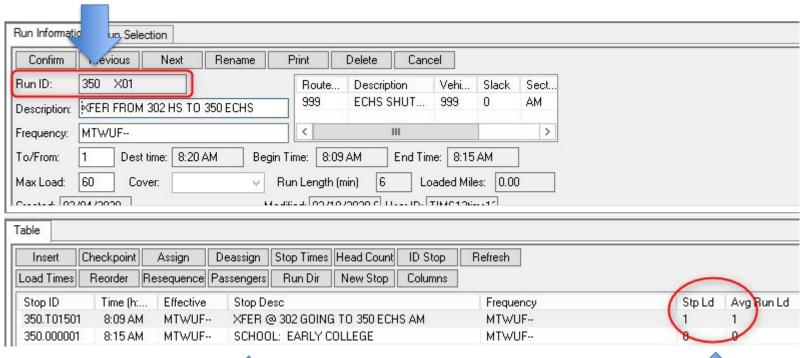




## Transfers

#### **RUNS-TABULAR**

#### Runid for Shuttle





Note the stop description. Very detailed.



Number of students assigned to the shuttle stop





## **AM TRANSFER**



RunID of bus picking student up from home



Location of transfer



RunID of shuttle bus taking student to 2<sup>nd</sup> location





## PM TRANSFER



RunID of shuttle bus taking student to 2<sup>nd</sup> location



Location of transfer stop



RunID of bus taking student home





# Mid-Days & EC





## Mid-Days and EC Runs

EC Runs can get complicated when working with late arrivals and mid-days. In the past we have struggled with mid-day runs matching "real-time" arrivals and departures. Due to EC having modified days we can not follow the normal bell time schedule. eSQL has made this process easier. You can now adjust the arrival and departure time in eSQL and for the most part it will hold on to the time for the anchor school. This will allow the time in TIMS to be accurate and realistic and more in line with the real-time schedule. You do not have to use programs to adjust the arrival and departure time.

When re-processing your runs make sure you do it under runs not routes





## EC Bus 182 just received changes for several students.

- Jason Yang school 302 has a modified day of 10:00-12:00.
- Summer Driver and Grayson Armendariz, school 302, arrive at regular time but have an early dismissal of 12:00.
- Grady Perry, school 306, will dismiss at 12:30.





noute Intoll	Houte Se	election						
Confirm Route ID: Max Load: Cover: Created: Contractor: Comments:	MTWUF 11/04/2008 E	Frequency: MT		Delete /ehicle ID: 08/17/2016	Cancel User ID: Eff Date:	dm01E	Transportation Need STUDENT Wheelchair Harness Oxygen Car Seat - 1 Regular Capacity:	s Capacity Attendant Car Seat - 2 User defined User defined User defined
<				III				
Run Table	Contacts							
Assign	Change Time	Deassign Run Dir	Columns	Refresh				
Section	RunID	Run Description			Start	End	DeadHead (min)	Idle Time (min)
AM	302 014	182 AM EC			6:11 AM	7:49 AM	0	0
PM	302 114	182 PM EC			2:55 PM	4:54 PM	0	425

By looking at Routes Tabular I know that 182 finishes her morning run at 7:49 and her next runs doesn't start until 2:55. We will need to create a 2<sup>nd</sup> run for the morning so Jason will get to school on time at 10:00am





Last Name:	YANG		First Name:	JASON	Middle Name:	CHU		Name Suffix:	
Nickname:			District ID:	11909906	Government ID:			Edulog ID:	5191
Date of Birth:	01/11/	2002	Gender:	М	Ethnicity:		~	Date Created:	10/31/2008
SIS Address:	4754 N	IC HWY 127			Apartment:			Time Changed:	02/04/2020, 1:02:5
City:	TAYLOR	RSVILLE	State:	- NORTH CAROLINA	Zip:	28681		Tag ID:	
Prim. Phone:	828-21	5-4277	Sec. Phone:		E-Mail:				Publish in Direct
Transportation	n Inform	nation							
Location:	1	4754 NC HWY 1	27			M / 8	School:	302 - ALEXAI	NDER CENTRAL HIGH
Walk Dist. to S	School:	9.1 mi.		Eligibility: 0	- Eligible		Grade:	09	
Drive Dist. to S	School:	9. 14 mi.		User Eligibility: 99	- Default value -	no Elg. cod	Program	1:	
Geo Dist. to So	chool:	9.1 mi.							
Home Stop	Р	Right Side Picku	p Availab	ole.			Special Ed	/IEP Max. F	Ride Time:
☐ Home Stop		*120***********************************	p Availab	ile			Special Ed	/IEP Max.F	Ride Time:
		*120***********************************	p 🔲 Availab	ole:			Special Ed	/ IEP Max. F	
Additional Tra	nsporta	*120***********************************	p 🗌 Availab	AM School Drive Dist.:		≥ S AM		[None	
Additional Tra	nsporta	*120***********************************	p Availab			≥ S AM	Shuttle:	[None	
Additional Tra  AM Location:  AM School Wa	nsporta	*120***********************************	p Availab			AM	Shuttle:	[None	2]
Additional Tra AM Location: AM School Wa AM Eligibility:	insporta ilk Dist.:	*120***********************************	p Availab			AM	Shuttle:	[None	2]
Additional Tra AM Location: AM School Wa AM Eligibility: PM Location:	insporta ilk Dist.:	*120***********************************	p Availab	AM School Drive Dist.:		AM	Shuttle: School Ge	[None	2]
Additional Tra AM Location: AM School Wai AM Eligibility: PM Location: PM School Wal	ulk Dist.:	*120***********************************	p Availab	AM School Drive Dist.:		AM	Shuttle: School Ge	[None	2]
Additional Tra AM Location: AM School Wai AM Eligibility: PM Location: PM School Wal PM Eligibility:	ilk Dist.:	*120***********************************		AM School Drive Dist.:		AM	Shuttle: School Ge	[None	2]
Additional Tra AM Location: AM School Wa AM Eligibility: PM Location: PM School Wal PM Eligibility: Student Trips	ilk Dist.:	tion	V 3	AM School Drive Dist.:	Stop ID	AM	Shuttle: School Ge Shuttle: School Ge	[None	-1
Additional Tra AM Location: AM School Wa AM Eligibility: PM Location: PM School Wal PM Eligibility: Student Trips	ilk Dist.:	tion	ne I	AM School Drive Dist.:  PM School Drive Dist.:  PM School Drive Dist.:  D/O Location 35 ALEXANDER CENT		AM AM PM	Shuttle: School Ge Shuttle: School Ge	[None	2]

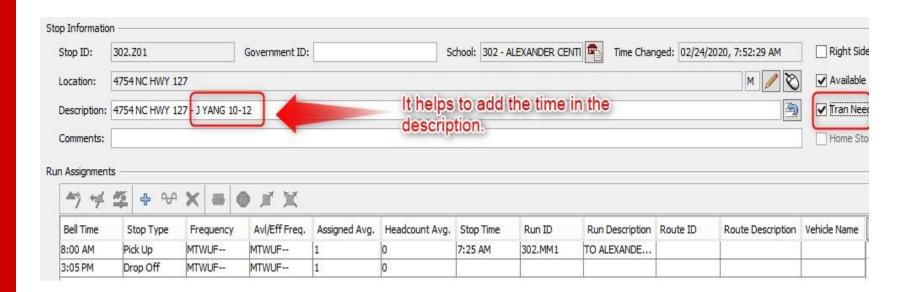
•	STUDENT REQUIRES SPECIAL NEED
	Wheelchair
	Harness
	0xygen
	Car Seat - 1
•	Attendant
	Car Seat - 2
	User defined special need 8
	User defined special need 9
	User defined special need 10

TIP: It's good practice to code your EC students under Transportation needs. If you have your EC runs and LIVE together this will prevent you from assigning a REG-ED student to an EC stop or Bus. If you have your student coded EC here you must have an EC stop to match it.





## Stop- Stop Tabular

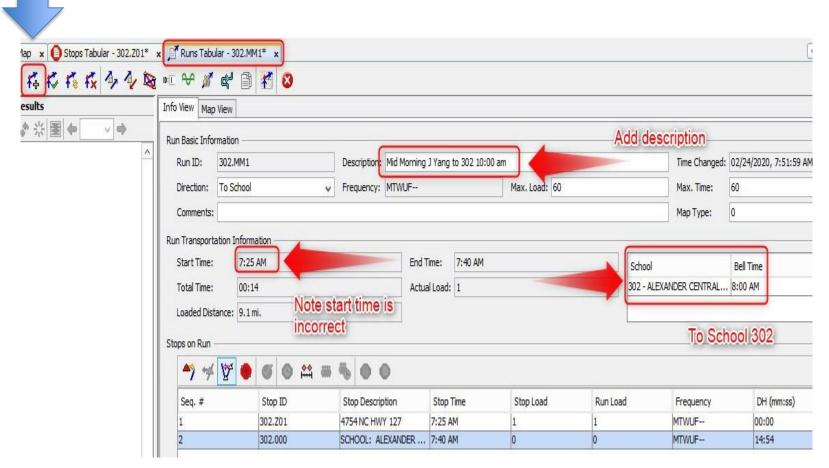






Add a new run going to school 302 at 10:00 AM

Run – Run Tabular



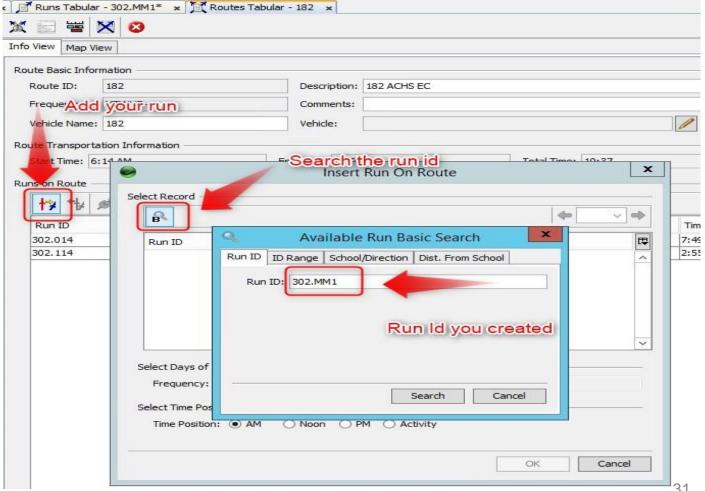




#### Route - Route Tabular



## Add the new run going to school 302 at 10:00 AM to a Route

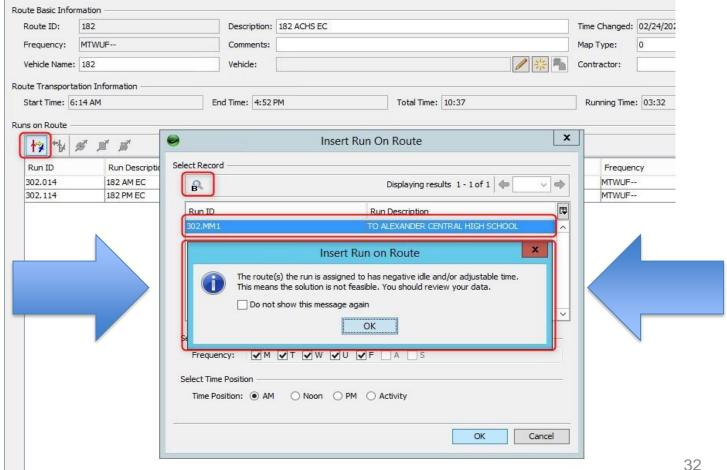




31



## What is negative slack is?

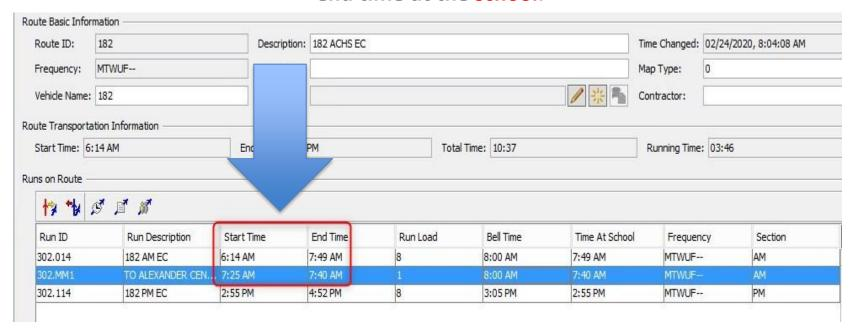






# Negative Slack time = when you are running 2 runs at the same time.

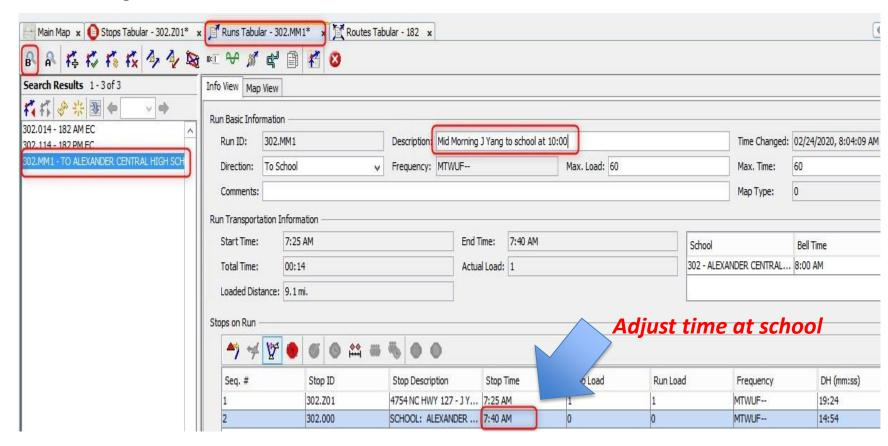
Below you can see that run 302.MM1 starts at 7:25 am. That is impossible because the bus is still running 302.014 until 7:49 am. We need to adjust the end time at the school.







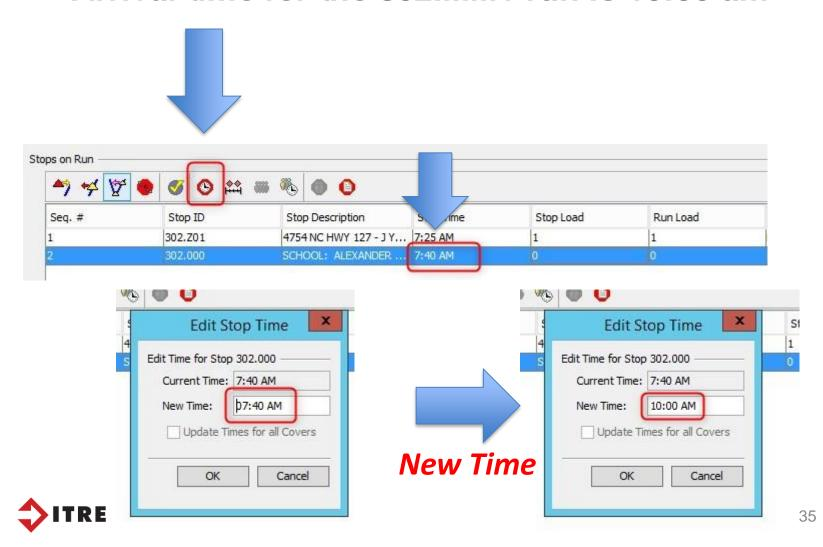
- 1. Runs Run Tabular
- 2. Search Bus 182
- 3. Adjust time at school







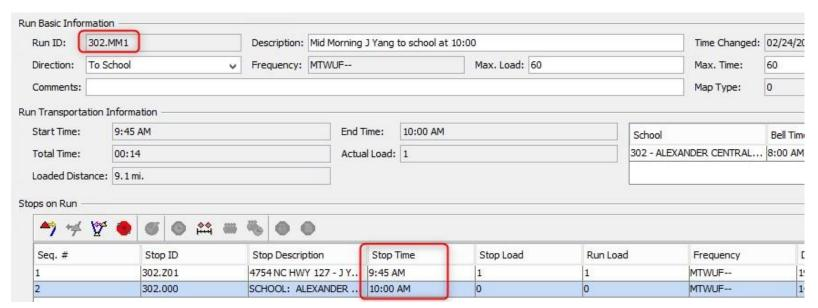
#### Arrival time for the 302.MM1 run is 10:00 am







# Yes we want to use this new time. We know it's outside The bell schedule.







Route Tabular in Launchpad will list your runs in order for Bus 182. I can see when all my runs start and stop.

Route Infor	mation Rou	e Selection										
Confirm	Previous	Next	Rename	Directions	. Delete	Cancel		Transportation Need	ls Capacity	: Capacity		
Route ID:	182	F	requency:	MTWUF				STUDENT	Attendant			
	-			-	<u> </u>			Wheelchair	CarSeat-2			
Max Load:	60		escription:					Harness	User defined			
Cover:	MTWUF	✓ Veh N	lame: 182	15 0.	Vehicle ID:		~	Oxygen	User defined			
Created:	11/04/2008	End Date:	11	Modified:	02/24/2020	User ID: S	YSTEM	Car Seat - 1	User defined			
								D	1			
Contractor:						Eff Date: 1		Regular Capacity:				
Contractor: Comments:	-					Eff Date:		Regular Capacity:				
						Eff Date:		Hegular Capacity:				
Comments	-	me Deassi <u>c</u>	ın Run	Dir Column	ns Refresh	Eff Date:		Hegular Capacity:				
Comments: Run Table	Contacts	me Deassig		Dir Column	ns Refresh	Eff Date:	End	DeadHead (min)	Idle Time (min)	Time at School	Run MaxTime	
Comments: Run Table Assign	Contacts Change T		cription	Dir Column	ns Refresh		End 7:49 AM		Idle Time (min)	Time at School 7:49 AM	Run MaxTime	
Comments:  Run Table  Assign  Section	Contacts Change T	Run Des 182 AM E	cription EC	Dir Column		Start		DeadHead (min) 0				
Run Table Assign Section AM	Contacts Change T RunID 302 014	Run Des 182 AM E	cription EC RNING J YA			Start 6:14 AM	7:49 AM	DeadHead (min)	0	7:49 AM	90	





We have one more mid-day to add.

School 302 Depart at 12:00pm
Jason Yang
Summer Driver

Grayson Armendariz

School 306 Depart at 12:30pm Grady Perry

Assign the stop just like you would if they were getting out at the regular time





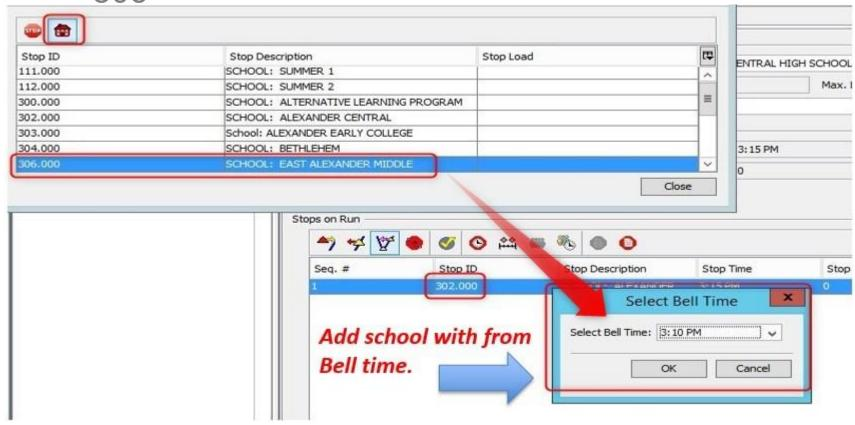
- Runs Runs Tabular
  - This Run will be from school







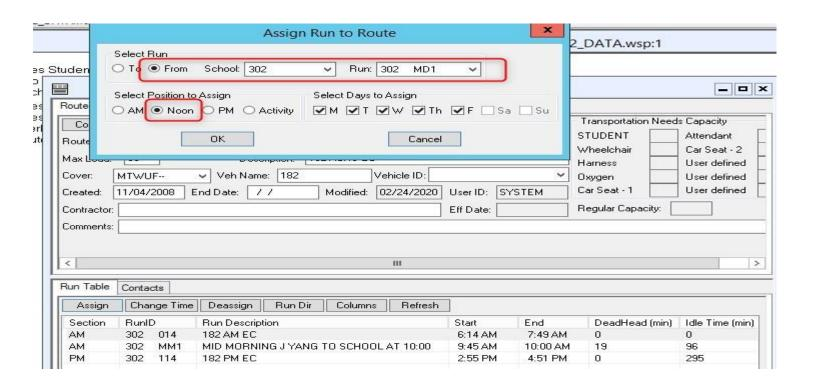
- This run will service 2 schools
  - -302
  - -306







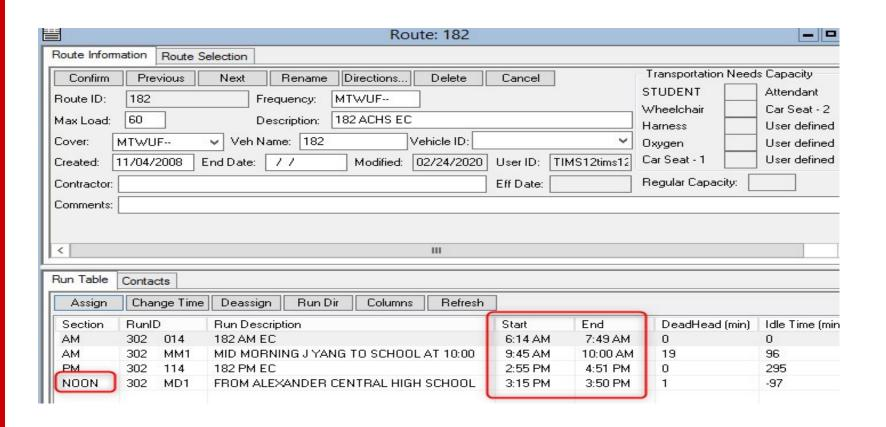
#### Add the new run to bus 182 in the noon position.







#### Note the run has noon but the times are incorrect







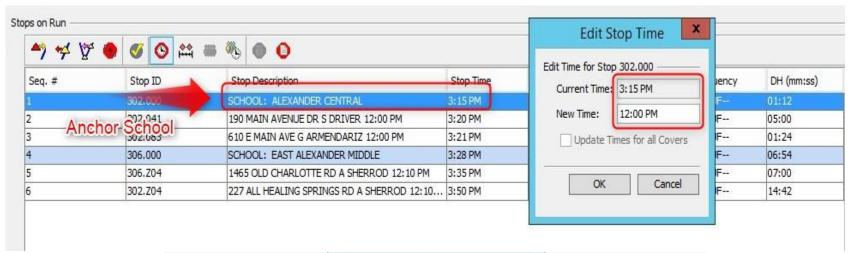
## Now we need to adjust the pickup times to reflect 12:00 & 12:30

Run ID:	302.MD1			Descriptio	n: FROM ALEXA	M ALEXANDER CENTRAL HIGH SCHOOL				Time Changed:	02/25/2020, 8:21:04 AM	
Direction:	From Sch	nool	·	Frequenc	r: MTWUF		Max. Load: 60			Max. Time:	me: 60	
Comments:										Map Type:	0	
Transport	ation Infor	mation —			Ne Ne	H2						
tart Time:			End Ti	me: 3:50 PM			School		Bell Time			
Total Time: 00:35			Actua	Load: 4	d: 4			302 - ALEXANDER CENTRAL.				
oaded Distance: 20.21 mi.												
	tance: 20	.21 mi.							306 - EAST A	LEXANDER MID	. 3:10 PM	J
			• ## <b>#</b>	* •	•				306 - EAST A	LEXANDER MID	. 3: 10 PM	]
ps on Run				Stop Desc	#19.05		Stop Time	Stop Load		2 PA	. 3:10 PM	DH (mm:ss)
ps on Run		6	ID .	Stop Desc	#19.05		Stop Time 3:15 PM	Stop Load		2 PA	quency	DH (mm:ss)
ps on Run		Stop 1	ID 00	Stop Desc	ription	TRAL		100		ad Free	quency /UF	
ps on Run - Seq. # 1 2		Stop 1	ID 00 41	Stop Desc SCHOOL: 190 MAIN	ription ALEXANDER CEN	TRAL IVER 12:00 PM	3:15 PM	100		ad Fred	quency /UF	01:12
ps on Run - Seq. # 1 2		Stop 3 302.00 302.00	ID 00 41	Stop Desc SCHOOL: 190 MAIN 610 E MAI	ription ALEXANDER CEN AVENUE DR S DR	TRAL IVER 12:00 PM PARIZ 12:00 PM	3: 15 PM 3: 20 PM	100		ad Fred MTW MTW	quency /UF /UF	01:12 05:00
ps on Run		Stop 3 302.00 302.04 302.06	ID 00 41 33	Stop Desc SCHOOL: 190 MAIN 610 E MAI SCHOOL:	ription ALEXANDER CEN AVENUE DR S DR N AVE G ARMEND EAST ALEXANDE	TRAL IVER 12:00 PM PARIZ 12:00 PM	3:15 PM 3:20 PM 3:21 PM	1 1		ad Fred MTW MTW MTW	quency /UF /UF /UF	01:12 05:00 01:24





## Always start with your anchor school. In this case it will be school 302

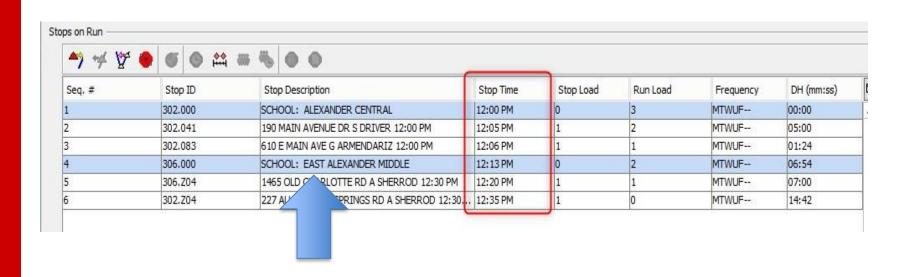








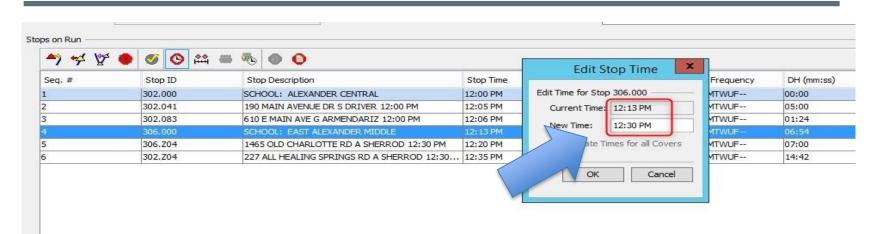
## Note times changed based off the 12:00 pm pick up time from the anchor school



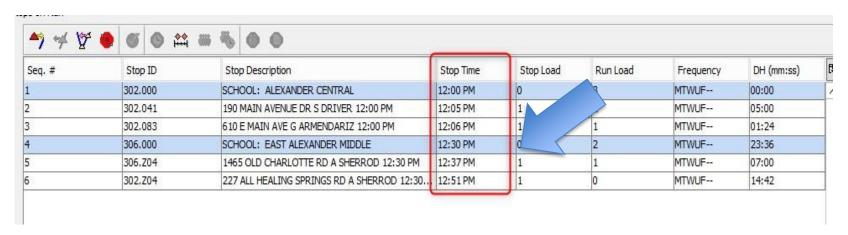
We still need to change School 306 time to 12:30 pm







## Once you adjust the 2<sup>nd</sup> school pickup time you can see it changed it for the remaining stops







Now if you go back to Route Tabular you can see that the beginning and end time is correct.

Assign	Cha	nge Time	Deassign	Run Dir	Columns	Refresh						
Section	Runll	D	Run Descrip	tion			Start	End	DeadHead (min)	Idle Time (min)	Time at School	Run Max
AM	302	014	182 AM EC				6:12 AM	7:49 AM	0	0	7:49 AM	90
АМ	302	MM1	MID MORNI	NG J YANG 1	TO SCHOOL	AT 10:00	8:45 AM	9:00 AM	19	36	9:00 AM	60
NOON	302	MD1	FROM ALEX	ANDER CEN	ITRAL HIGH	SCHOOL	12:00 PM	12:51 PM	0	180	12:00 PM	60
PM	302	302 114 182 PM EC				2:55 PM	4:53 PM	9	114	2:55 PM	90	





If you re-process your runs now it will adjust it back to the original bell time with the exception of the anchor school. How can you create a run and it hold the times for multiple schools?

* * * *	<b>6</b> 6 44 ##	* 0 0					
Seq. #	Stop ID	Stop Description	Stop Time	Stop Load	Run Load	Frequency	DH (mm:ss
1	302.000	SCHOOL: ALEXANDER CENTRAL	12:00 PM	p	3	MTWUF	00:00
302.041		190 MAIN AVENUE DR S DRIVER 12:00 PM	3:11 PM	1	2	MTWUF	191:36
3	302.083	610 E MAIN AVE G ARMENDARIZ 12:00 PM	3:13 PM	1	1	MTWUF	01:30
4	306.000	SCHOOL: EAST ALEXANDER MIDDLE	3:20 PM		2	MTWUF	06:54
5	306.005	493 COUNTRY RD G PERRY 1230	3:24 PM	1	1	MTWUF	04:06
6	302.Z01	4754 NC HWY 127 - J YANG 10-12	3:54 PM	1	0	MTWUF	30:24





If you create a separate run for the 2<sup>nd</sup> pickup school the times will hold. But you will also need to create a transfer for Jason Yang. He is not being dropped off until after we pickup at school 306

🐴 🤟 👺 🧆	<b>6 6 44 46</b>	6 • •								
Seq. #	Stop ID	Stop Description	Stop Time	Stop Load	Run Load	Frequency	DH (mm:ss			
1 302.000		SCHOOL: ALEXANDER CENTRAL	12:00 PM	0	3	MTWUF	00:00			
2	302,041	190 MAIN AVENUE DR S DRIVER 12:00 PM	:00 PM 12:06 PM	1 1 0	2 1 2 1	MTWUF MTWUF	05:00 01:24 23:36 04:00			
3	302.083	610 E MAIN AVE G ARMENDARIZ 12:00 PM								
4	306.000	SCHOOL: EAST ALEXANDER MIDDLE								
5	306.005	493 COUNTRY RD G PERRY 1230				MTWUF				
5	302.Z01	4754 NC HWY 127 - J YANG 10-12	12:55 PM	1	0	MTWUF	21:54			





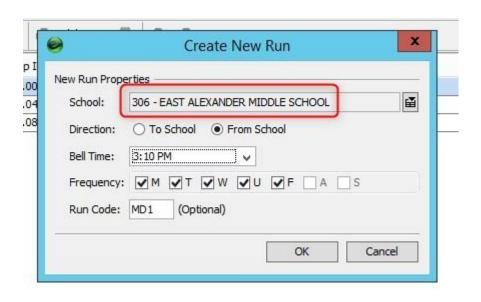
## Remove the school and stop id in the red box and create a new run with the same information.

* * * *		* 0 0	14			
Seq. #	Stop ID	Stop Description	Stop Time	Stop Load	Run Load	Frequency
1 302.000		SCHOOL: ALEXANDER CENTRAL	12:00 PM	0	3	MTWUF
2	302.041	190 MAIN AVENUE DR S DRIVER 12:00 PM	3:11 PM	1	2	MTWUF
3	302.083	610 E MAIN AVE G ARMENDARIZ 12:00 PM	3:13 PM	1	1	MTWUF
4	306.000	SCHOOL: EAST ALEXANDER MIDDLE	3:20 PM	0	2	MTWUF
5	306.005	493 COUNTRY RD G PERRY 1230	3:24 PM	1	1	MTWUF
5	302.Z01	4754 NC HWY 127 - J YANG 10-12	3:54 PM	1	0	MTWUF

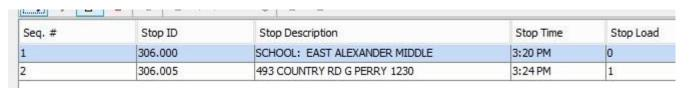




#### Create a new mid-day run for school 306



#### Add your stops back







You can't add your stop back for Jason Yang until you create a transfer stop.



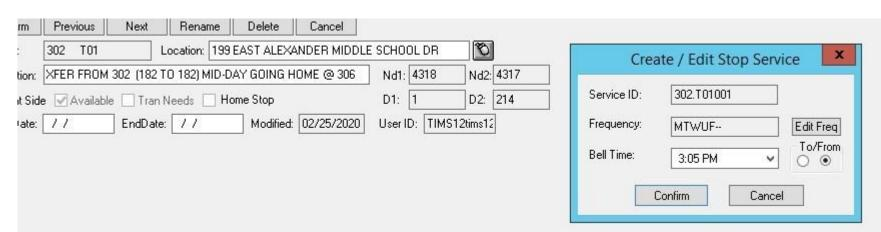
302.MD1 – Run that picked him up at 12:00pm



School 306 location – 199 East Alexander Middle School Dr



306.MD1 – Run that will take him home from school 306 (pickup – 12:30pm)







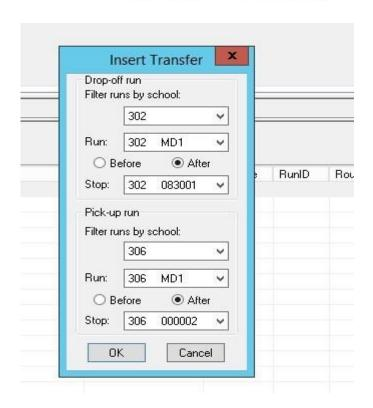


302.MD1 – Run that picked him up at 12:00pm

School 306 location - 199 East Alexander Middle School Dr



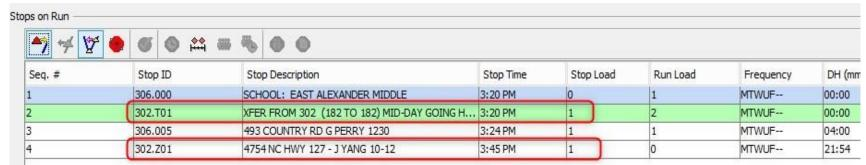
306.MD1 – Run that will take him home from school 306 (pickup – 12:30pm)







## Now that Jason Yang is added to the run we can adjust the times.



Change your pickup time to 1230 at school 306







## Times will hold when your re-process run directions because you only have one anchor school.

Seq. #	Stop ID	Stop Description	Stop Time	Stop Load	Run Load	Frequency	DH (mm:
1	306.000	SCHOOL: EAST ALEXANDER MIDDLE	12:30 PM	0	1	MTWUF	00:00
2	302.T01	XFER FROM 302 (182 TO 182) MID-DAY GOING H	12:30 PM	1	2	MTWUF	00:00
3	306.005	493 COUNTRY RD G PERRY 1230	12:34 PM	1	1	MTWUF	04:00
4	302.Z01	4754 NC HWY 127 - J YANG 10-12	12:55 PM	1	0	MTWUF	21:54







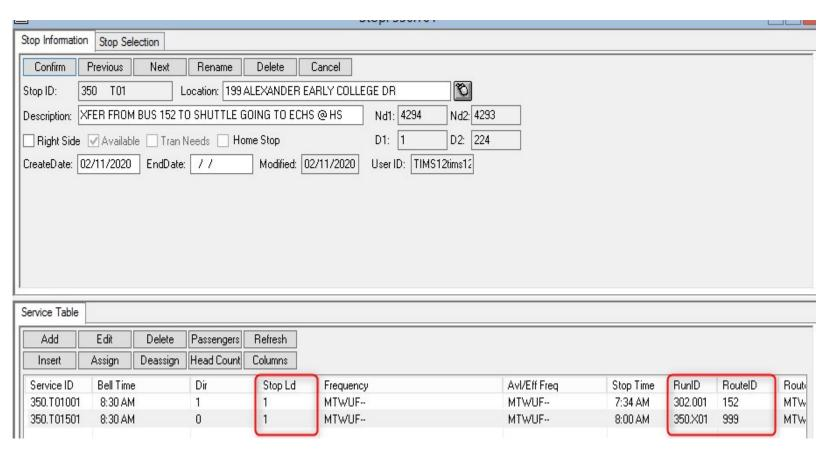
## **Deleting Transfers**





## Deleting Transfer Stops

# In order to delete transfer stops you must 1<sup>st</sup> remove them from the run.







## Deleting Transfer Stops

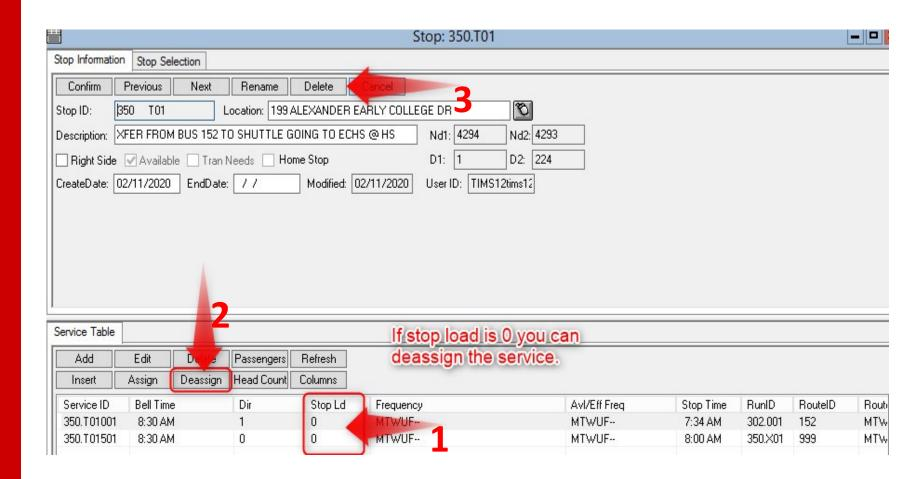
#### All 350 stops have to be de-assigned.

Insert	Checkpoint	Assign	Deassign	Stop Times	Head Count	ID Stop	Refres	1			
Load Times	Reorder	Resequence	Passengers	Run Dir	New Stop	Columns					
Stop ID	Time (h:	Effective	Stop De	esc			Fred	uency		Stp Ld	Avg Run Ld
@CP.00303	81 6:26 AM	MTWUF-	- ALEXA	NDER CENT	RAL HIGH SO	CHOOL	MTY	VUF		0	0
302.025002	6:34 AM	MTWUF-	- 463 LEI	E MATHESO	N RD		MTY	VUF		1	1.
302.149002	6:36 AM	MTWUF-	- 930 TA	YLORSVILLE	E MFG RD		MTY	VUF		1	2
302.279002	6:37 AM	MTWUF-	- 115 OL	D CHARLOT	TE RD		MTY	VUF		1	3
302.299002	6:38 AM	MTWUF-	- 474 OL	D CHARLOT	TE RD		MTY	VUF		1	4
302.465002	6:43 AM	MTWUF-	- LIBERT	Y CHURCH	<b>RD &amp; RAINTE</b>	REE PARK RI	O MTV	VUF	Donceign	3	7
302.005002	6:43 AM	MTWUF-	- 1111 LI	BERTY CHU	IRCH RD		MTY	√UF	Deassign	1	8
350.001001	6:45 AM	MTWUF-					M <b>∢</b>		Deassign Stop	1	9
302.036002	6:49 AM	MTWUF-	- 485 LIB	ERTY CHUP	RCH RD		MT	VUF	Stop	1	10
302.425002	6:49 AM	MTWUF-	- FREED	OM DR & LIE	BERTY CHUR	CH RD	MTY	VUF		1	11
302.171002	6:49 AM	MTWUF-	- DAVIDS	SON CT & LIE	BERTY CHUF	ICH RD	MTY	VUF		4	15
302.418002	6:50 AM	MTWUF-	- 5515 M	ILLERSVILLI	E RD		MTV	VUF		2	17
302.054002	6:55 AM	MTWUF-	- 5115 M	ILLERSVILLI	E RD		MTY	VUF		1	18
302.204002	6:55 AM	MTWUF-	- ALLENI	DALE LN & N	<b>HILLERSVILLE</b>	ERD	MTY	VUF		2	20
302.165002	6:56 AM	MTWUF-	- MT WE	SLEY CHUR	CH RD & NO	AHS LANDIN	MT\	VUF		2	22
302.240002	6:57 AM	MTWUF-	- 809 MT	WESLEY C	HURCH RD		MTY	VUF		1	23
302.216002	6:58 AM	MTWUF-	1214 M	T WESLEY (	CHURCH RD		MTY	VUF		1	24
302.117002	7:05 AM	MTWUF-	- JOHNN	Y MARTIN L	N & MT WES	LEY CHURC	H MTY	VUF		1	25
302.086002	7:06 AM	MTWUF-	- MT WE	SLEY CHUR	CH RD & ROI	BERTS LN	MT	VUF		3	28
302.140001	7:10 AM	MTWUF-	- 2711 M	ILLERSVILLI	E RD		MTY	VUF		1	29
302.057002	7:10 AM	MTWUF-	- CLOUD	LN & OLD L	ANDFILL RD		MTY	VUF		2	31
302.448002	7:11 AM	MTWUF-	- OLD L4	NDFILL RD	& WARREN A	ACRES LN	MTY	VUF		4	35
302.313002	7:14 AM	MTWUF-	- BETHE	DEN ESTAT	TE LN & OLD	LANDFILL RE	) MTV	VUF		1	36
303.030002	7:20 AM	MTWUF-	- MACED	ONIA CHUR	CH RD & SHO	OOK VALLEY	MT\	VUF		1	37
302.061001	7:20 AM	MTWUF-	- MACED	ONIA CHUR	CH RD & OW	EN BRASWE	МТ	VUF		0	37
303.010002	7:20 AM	MTWUF-	- MACED	ONIA CHUR	ICH RD & OW	'EN BRASWE	МТ	VUF		-1	38
302.173002	7:23 AM	MTWUF-	- REBS	IR & HAPPY	PLAINS RD		MT	VUF		1	39
303.T01501	7:28 AM	MTWUF-	- EARLY	COLLEGE T	RANSFER BU	JS 152/152	MT	VUF		2	37
350.T01001	7:34 AM	MTWUF-			52 TO SHUT		MTY	VUF		1	36
302.000001					DER CENTRA		_	VUF		0	0





## Deleting Transfer Stops







## Questions?





Transfers and Mid-Days will be offered this Fall.

